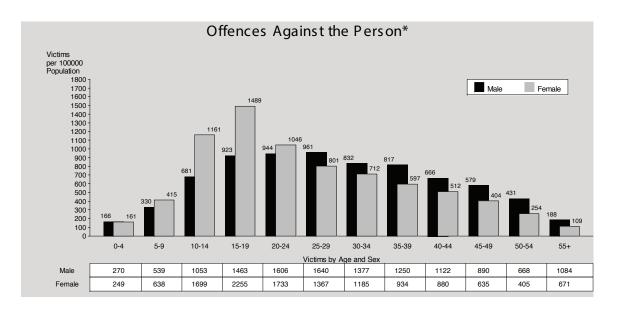


This section contains detailed information relating to victims of offences against the person. They do not provide a unique victim count as one person may be counted several times if they were the victim of more than one offence.

There are several cases where the victim of an offence against the person is not, according to the statistical definitions used, a person. For example, the victim of an armed robbery of a bank is the banking organisation, rather than the teller, while 'armed so as to cause fear or alarm' is commonly a "Regina" offence, where the Crown is deemed to be the victim. Organisations which were the victims of crime were not included in the following tables and graphs.

As the graph below illustrates, females aged fifteen to nineteen years are the most common victims of offences against the person on a per capita basis. Females aged fifty-five and over are the least likely to be a victim of offences against the person. During 2014/15, there were slightly more male than female victims. Fifty-one percent of victims were male, while forty-nine percent of victims were female.

The Australian Bureau of Statistics' Population by Age and Sex, Australian States and Territories, December 2014 (3201.0) was used to calculate the number of victims per 100,000 persons. 'Age' refers to the victim's age on the date the offence was reported to police, rather than their age on the date the offence occurred.



<sup>\*</sup> Only those offences where the victim's age and sex were identified are included.

	0	-14		15		16		17		18	19	
Offence	Male	Female	Male	Female Brisba	Male	Female	Male	Female	Male	Female	Male	Female
Homicide (Murder)	0	0	0	0	0	0	0	0	0	0	1	0
Other Homicide	1	1	0	0	0	0	0	0	0	0	0	0
Attempted Murder	1	1	0	0	0	0	0	0	0	0	0	0
Conspiracy to Murder	0	0	0	0	0	0	0	0	0	0	0	0
Manslaughter (excl. by driving)	0	0	0	0	0	0	0	0	0	0	0	0
Driving Causing Death	0	0	0	0	0	0	0	0	0	0	0	0
Assault	170	124	43	26	49	29	36	36	52	39	52	46
Grievous Assault	4	2	2	1	4	1	1	1	5	0	3	0
Serious Assault	81	63	23	16	27	16	20	20	33	16	32	25
Serious Assault (Other)	9	6	2	1	6	1	0	3	5	2	8	2
Common Assault	76	53	16	8	12	11	15	12	9	21	9	19
Sexual Offences	71	197	12	70	12	32	3	28	2	22	4	27
Rape and Attempted Rape	13	28	1	11	2	11	0	12	1	9	1	14
Other Sexual Offences	58	169	11	59	10	21	3	16	1	13	3	13
Robbery	5	3	4	1	9	5	3	4	10	2	14	2
Armed Robbery	0	1	1	1	1	0	1	0	2	1	8	0
Unarmed Robbery	5	2	3	0	8	5	2	4	8	1	6	2
Other Offences Against the Person	41	37	2	5	0	6	1	9	5	4	2	10
Kidnapping & Abduction etc.	2	5	0	2	0	3	0	2	1	0	2	1
Extortion	0	0	0	0	0	0	0	0	1	0	0	0
Stalking	1	5	0	1	0	2	1	4	0	2	0	7
Life Endangering Acts	38	27	2	2	0	1	0	3	3	2	0	2
Offences Against the Person	288	362	61	102	70	72	43	77	69	67	73	85
Homicide (Murder)	2	0	0	Centr <b>0</b>	al <b>0</b>	0	0	0	0	0	0	0
Other Homicide	0	0	0	0	0	0	0	1	0	0	0	0
Attempted Murder	0	0	0	0	0	0	0	0	0	0	0	0
Conspiracy to Murder	0	0	0	0	0	0	0	0	0	0	0	0
Manslaughter (excl. by driving)	0	0	0	0	0	0	0	0	0	0	0	0
Driving Causing Death	0	0	0	0	0	0	0	1	0	0	0	0
Assault	261	196	54	47	36	34	42	37	55	59	57	32
Grievous Assault	3	1	3	0	2	0	0	0	4	2	1	2
Serious Assault	124	96	28	22	21	15	21	20	37	30	36	15
Serious Assault (Other)	17	15	4	3	2	2	2	20	3	1	3	1
Common Assault	117	84	19	22	11	17	19	15	11	26	17	14
Sexual Offences	103	329	19 19	89	9	50	3	33	1	26 <b>24</b>	0	22
Rape and Attempted Rape	18	61	4	23	3	14	2	18	0	2 <b>4</b> 15	0	13
Other Sexual Offences	16 85	268	4 15	66	6	36	1	15	1	9	0	9
Robbery	<b>3</b>	0	3	1	3	1	4	2	6	0	5	1
Armed Robbery	0	0	1	0	0	1	2	1	3	0	<b>5</b>	1
Unarmed Robbery	3	0	2	1	3	0	2	1	3	0	0	0
Other Offences Against the Person	28	2 <b>9</b>	3	4	3 <b>4</b>	3	∠ 5	5	3	9	<b>5</b>	3
=												
Kidnapping & Abduction etc.  Extortion	2	2	0	0	0	1 0	0	2 0	1 0	4	0	0
Stalking	0	0	0		1					0	0	0
_	0	1	2	2	1	0	0	1	0	2	1	2
Life Endangering Acts	26	26	1	2	2	2	5	2	2	3	4	1
Offences Against the Person	397	554	79	141 Northe	<b>52</b> ern	88	54	78	65	92	67	58
Homicide (Murder)	4	4	0	0	0	0	0	0	0	0	0	0
Other Homicide	0	0	0	0	0	0	0	0	0	0	0	0
Attempted Murder	0	0	0	0	0	0	0	0	0	0	0	0
Conspiracy to Murder	0	0	0	0	0	0	0	0	0	0	0	0
Manslaughter (excl. by driving)	0	0	0	0	0	0	0	0	0	0	0	0
Driving Causing Death	0	0	0	0	0	0	0	0	0	0	0	0
Assault	287	269	54	65	40	70	45	58	46	64	37	77
Grievous Assault	12	9	3	2	3	1	3	6	4	3	2	3
Serious Assault	123	124	24	38	20	35	26	30	27	36	28	36
Serious Assault (Other)	21	19	5	6	3	4	3	2	3	3	2	7
Common Assault	131	117	22	19	14	30	13	20	12	22	5	31
Sexual Offences	117	330	14	77	10	37	2	24	3	29	0	23
Rape and Attempted Rape	22	56	0	13	1	13	1	7	1	12	0	10
Other Sexual Offences	95	274	14	64	9	24	1	17	2	17	0	13
Robbery	7	4	2	0	3	0	4	0	0	1	0	1
Armed Robbery	3	2	1	0	1	0	1	0	0	0	0	0
Unarmed Robbery	4	2	1	0	2	0	3	0	0	1	0	1
Other Offences Against the Person	51	52	4	4	0	4	4	4	2	4	2	3
Kidnapping & Abduction etc.	1	6	0	0	0	0	0	1	0	1	0	1
Extortion	0	0	0	0	0	0	0	1	0	0	0	0
Stalking	0	4	0	1	0	3	1	2	0	1	0	0
	U	-	~	_	•	_	_	_	•	-	~	9
Life Endangering Acts	50	42	4	3	0	1	3	0	2	2	2	2

<sup>\*</sup> Only those offences where the victim's age and sex were identified are included.

Offence Homicide (Murder) Other Homicide	Male	Female	Male	Female	Male	<b>0-39</b> Female	Male	-49 Female	Male	<b>&amp; over</b> Female		Stated
				Brisba	ane					Temate	Male	Female
Other Homicide	0	0	0	2	1	1	2	0	2	0	0	0
other Hollicide	1	0	1	0	3	0	3	2	6	2	0	0
Attempted Murder	1	0	1	0	3	0	2	2	5	1	0	0
Conspiracy to Murder	0	0	0	0	0	0	0	0	0	0	0	0
Manslaughter (excl. by driving)	0	0	0	0	0	0	0	0	1	0	0	0
Driving Causing Death	0	0	0	0	0	0	1	0	0	1	0	0
Assault	381	194	393	142	599	247	367	187	343	147	0	2
Grievous Assault	10	6	20	3	25	5	21	5	12	1	0	0
Serious Assault	197	97	172	70	241	117	150	79	155	70	0	0
Serious Assault (Other)	47	19	57	15	94	44	59	29	91	36	0	1
Common Assault	127	72	144	54	239	81	137	74	85	40	0	1
Sexual Offences	9	91	7	73	21	89	10	67	8	32	1	4
Rape and Attempted Rape	3	35	4	35	8	46	3	30	2	10	0	0
Other Sexual Offences	6	56	3	38	13	43	7	37	6	22	1	4
Robbery	64	20	33	15	41	23	21	7	25	18	0	0
Armed Robbery	33	8	16	6	19	10	11	3	13	4	0	0
Unarmed Robbery	31	12	17	9	22	13	10	4	12	14	0	0
Other Offences Against the Person	28	40	28	29	42	54	51	53	32	26	2	0
Kidnapping & Abduction etc.	8	8	8	4	1	6	5	7	2	2	0	0
Extortion	2	0	1	2	2	0	2	0	1	2	0	0
Stalking	4	21	2	17	10	28	9	22	7	12	0	0
Life Endangering Acts	14	11	17	6	29	20	35	24	22	10	2	0
Offences Against the Person	483	345	462	261	707	414	454	316	416	225	3	6
Homicide (Murder)	0	0	1	Centi 2	ral <b>0</b>	1	1	1	2	0	0	0
Other Homicide		0	0	2	3	1	1	1	2	2	0	0
	1	0		1		1	0			1	0	
Attempted Murder	0		0		2			1	2			0
Conspiracy to Murder	0	0	0	0	0	0	0	0	0	0	0	0
Manslaughter (excl. by driving)	0	0	0	0	0	0	0	0	0	0	0	0
Driving Causing Death	1	0	0	1	1	0	1	0	0	1	0	0
Assault	297	217	255	163	396	258	329	223	291	150	3	1
Grievous Assault	21	2	23	3	30	2	19	2	11	3	0	0
Serious Assault	125	115	106	82	158	116	159	97	150	70	3	1
Serious Assault (Other)	48	26	42	21	65	31	51	30	75	43	0	0
Common Assault	103	74	84	57	143	109	100	94	55	34	0	0
Sexual Offences	5	61	10	42	12	57	6	35	4	30	0	0
Rape and Attempted Rape	3	26	4	17	5	26	2	16	2	11	0	0
Other Sexual Offences	2	35	6	25	7	31	4	19	2	19	0	0
Robbery	8	5	8	2	13	12	11	5	7	8	0	0
Armed Robbery	6	2	1	1	6	9	4	4	4	7	0	0
Unarmed Robbery	2	3	7	1	7	3	7	1	3	1	0	0
Other Offences Against the Person	11	23	14	21	32	36	29	33	29	32	0	1
Kidnapping & Abduction etc.	0	8	1	4	4	5	2	2	0	3	0	0
Extortion	1	1	0	0	1	0	1	0	2	0	0	0
Stalking	1	8	1	6	7	20	8	13	8	12	0	0
Life Endangering Acts	9	6	12	11	20	11	18	18	19	17	0	1
Offences Against the Person	322	306	288	232	456	365	377	298	335	222	3	2
Homicide (Murder)	0	1	1	North	ern <b>1</b>	0	2	1	2	1	0	0
Other Homicide	0	0	1	2	0	1	2	1	0	1	0	0
Attempted Murder	0	0	1	0	0	1	2	1	0	1	0	0
Conspiracy to Murder	0	0	0	0	0	0	0	0	0	0	0	0
Manslaughter (excl. by driving)	0	0	0	0	0	0	0	0	0	0	0	0
Driving Causing Death	0	0	0	2	0	0	0	0	0	0	0	0
Assault	278	411	333	360	503	528	397	323	355	214	0	0
Grievous Assault	30	10	18	20	37	28	20	18	11	14	0	0
Serious Assault	113	238	108	187	178	279	168	158	153	85	0	0
Serious Assault (Other)	42	32	75	40	117	64	91	46	107	60	0	0
Common Assault	93	131	132	113	171	157	118	101	84	55	0	0
Sexual Offences	9	65	5	57	15	62	12	41	3	23	4	2
Rape and Attempted Rape	3	27	1	26	3	28	0	22	1	8	0	0
Other Sexual Offences	6	38	4	31	12	34	12	19	2	15	4	2
Robbery	6	<b>7</b>	10	6	13	<b>7</b>	9	2	15	14	0	0
Armed Robbery	2	2	6	2	10	3	2	2	3	7	0	0
Unarmed Robbery	4	5	4	4	3	4	7	0	12	7	0	0
Other Offences Against the Person	11	20	13	22	20	34	36	19	31	21	0	0
Kidnapping & Abduction etc.	1	3	2	4	0	6	<b>1</b>	19	0	0	0	0
Extortion	0	0	1	0	0	1	0	0	1	0	0	0
Stalking	1	8	0	7	9	10	7	9	5	10	0	0
Life Endangering Acts	9	9	10	11	9 11	17	28	9	25	10	0	0
	9	9	10	1.1	11	Ι/	20	J	∠5	1.1	U	U

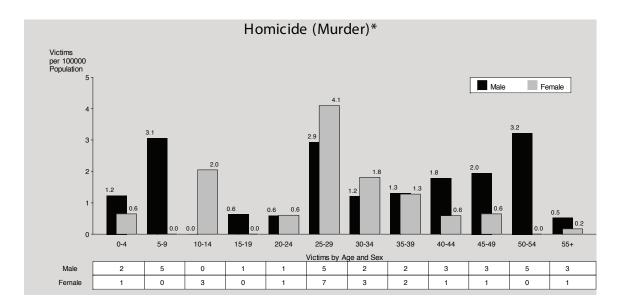
<sup>\*</sup> Only those offences where the victim's age and sex were identified are included.

055		14		15		16		17		18		19
Offence	Male	Female	Male	Female South Ea	Male stern	Female	Male	Female	Male	Female	Male	Female
Homicide (Murder)	0	0	0	0	0	0	0	0	0	0	0	0
Other Homicide	0	0	0	0	0	0	0	1	0	0	0	0
Attempted Murder	0	0	0	0	0	0	0	1 0	0	0	0	0
Conspiracy to Murder Manslaughter (excl. by driving)	0	0	0	0	0	0	0	0	0	0	0	0
Driving Causing Death	0	0	0	0	0	0	0	0	0	0	0	0
Assault	180	124	33	38	2 <b>8</b>	3 <b>2</b>	<b>37</b>	<b>36</b>	43	37	41	2 <b>8</b>
Grievous Assault	4	1	0	1	3	1	2	1	1	2	7	0
Serious Assault	100	66	23	17	19	22	24	21	28	19	20	16
Serious Assault (Other)	12	5	3	5	1	2	4	3	5	5	4	5
Common Assault	64	52	7	15	5	7	7	11	9	11	10	7
Sexual Offences	59	210	10	61	3	36	3	34	1	24	4	20
Rape and Attempted Rape	11	39	0	23	1	13	0	18	1	13	2	12
Other Sexual Offences	48	171	10	38	2	23	3	16	0	11	2	8
Robbery	21	10	4	4	5	1	9	1	14	3	10	6
Armed Robbery	8	3	2	0	1	0	3	0	2	1	4	1
Unarmed Robbery	13	7	2	4	4	1	6	1	12	2	6	5
Other Offences Against the Person	18	18	1	6	3	7	5	3	11	3	1	9
Kidnapping & Abduction etc.	1	2	1	0	1	0	0	0	3	1	0	3
Extortion	0	0	0	0	1	0	0	0	2	0	0	1
Stalking	0	3	0	1	0	3	0	0	0	0	0	1
Life Endangering Acts	17	13	0	5	1	4	5	3	6	2	1	4
Offences Against the Person	278	362	48	109	39	76	54	75	69	67	56	63
	_,0			South	ern							
Homicide (Murder)	1	0	0	0	0	0	0	0	0	0	0	0
Other Homicide	2	0	0	0	0	0	1	0	0	0	0	0
Attempted Murder	2	0	0	0	0	0	1	0	0	0	0	0
Conspiracy to Murder	0	0	0	0	0	0	0	0	0	0	0	0
Manslaughter (excl. by driving)	0	0	0	0	0	0	0	0	0	0	0	0
Driving Causing Death	0	0	0	0	0	0	0	0	0	0	0	0
Assault	293	243	44	73	46	50	39	31	38	36	39	17
Grievous Assault	1	1	0	0	3	0	0	1	1	1	3	0
Serious Assault	155	132	30	41	25	21	33	16	26	25	24	12
Serious Assault (Other)	15	10	1	1	2	6	4	2	3	0	3	2
Common Assault	122	100	13	31	16	23	2	12	8	10	9	3
Sexual Offences	99	349	22	112	9	38	3	32	3	26	2	7
Rape and Attempted Rape	22	72	2	23	1	12	2	11	1	12	2	3
Other Sexual Offences	77	277	20	89	8	26	1	21	2	14	0	4
Robbery	12	4	5	2	6	2	7	2	8	2	5	1
Armed Robbery	3	0	0	1	3	0	1	1	3	0	0	1
Unarmed Robbery	9	4	5	1	3	2	6	1	5	2	5	0
Other Offences Against the Person	26	53	3	5	0	3	3	4	3	8	6	5
Kidnapping & Abduction etc.	5	12	0	1	0	1	0	0	0	6	0	0
Extortion	0	0	0	1	0	0	0	0	0	1	2	0
Stalking	1	3	1	1	0	2	0	1	0	1	1	2
Life Endangering Acts	20	38	2	2	0	0	3	3	3	0	3	3
Offences Against the Person	433	649	74	192	61	93	53	69	52	72	52	30
				Queens								
Homicide (Murder) Other Homicide	7 3	4 1	0	0 0	0	0 0	0 1	0 2	0 0	0 0	1 0	0 0
Attempted Murder	3	1	0	0	0	0	1	1	0	0	0	0
Conspiracy to Murder	0	0	0	0	0	0	0	0	0	0	0	0
Manslaughter (excl. by driving)	0	0	0	0	0	0	0	0	0	0	0	0
Driving Causing Death	0	0	0	0	0	0	0	1	0	0	0	0
Assault												
Assault Grievous Assault	1191	<b>956</b>	<b>228</b>	249	199	215	199	198	234	235	226	200
Serious Assault	24	14	8	4	15	3	6	9	15	8	16	5
Serious Assault Serious Assault (Other)	583	481	128	134	112	109	124	107	151	126	140	104
Common Assault	74	55	15	16	14	15	13	12	19	11	20	17
	510	406	77 <b>77</b>	95	58	88	56	70	49	90	50	74
Sexual Offences	449	1415	77	409	43	197	14	151	10	125	10	99
Rape and Attempted Rape	86	256	7	93	8	66	5	66	4	61	5	52
Other Sexual Offences	363	1159	70	316	35	131	9	85	6	64	5	47
Robbery	48	21	18	8	26	9	27	9	38	8	34	11
Armed Robbery	14	6	5	2	6	1	8	2	10	2	17	3
Unarmed Robbery	34	15	13	6	20	8	19	7	28	6	17	8
Other Offences Against the Person	164	189	13	24	7	23	18	25	24	28	16	30
Kidnapping & Abduction etc.	11	27	1	3	1	5	0	5	5	12	2	5
Extortion	0	0	0	1	2	0	0	1	3	1	2	1
Stalking	2	16	3	6	1	10	2	8	0	6	2	12
Life Endangering Acts	151	146	9	14	3	8	16	11	16	9	10	12
Offences Against the Person	1862	2586	336	690	275	444	259	385	306	396	287	340

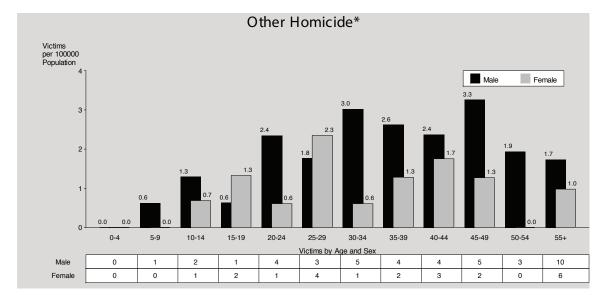
<sup>\*</sup> Only those offences where the victim's age and sex were identified are included.

	20	-24	25	-29	30	-39	40	-49	50 8	k over	Not Stated		
Offence	Male	Female	Male	Female	Male	Female	Male	Female	Male	Female	Male Female		
Homicide (Murder)	^	^	-	South Ea		2	1	0	•	^	^	^	
Other Homicide	0 1	0 1	2 1	1 0	1 2	1	1 1	0	0 4	0	0 0	0 0	
Attempted Murder	1	1	1	0	2	1	1	0	2	0	0	0	
Conspiracy to Murder	0	0	0	0	0	0	0	0	1	0	0	0	
Manslaughter (excl. by driving)	0	0	0	0	0	0	0	0	1	0	0	0	
Driving Causing Death	0	0	0	0	0	0	0	0	0	0	0	0	
Assault											1	2	
Grievous Assault	201	154	215	134	380	232	284	172	242	132			
Serious Assault	27	4	18	4	35	8	19	4	11	1	0	0	
	101	81	91	70	161	131	131	88	122	68	0	0	
Serious Assault (Other)	25	14	39	12	73	27	60	18	71	35	0	0	
Common Assault	48	55	67	48	111	66	74	62	38	28	1	2	
Sexual Offences	6	77	3	39	10	49	8	25	7	23	4	10	
Rape and Attempted Rape	2	47	2	18	5	27	3	12	1	10	0	1	
Other Sexual Offences	4	30	1	21	5	22	5	13	6	13	4	9	
Robbery	34	15	22	18	35	7	19	13	20	8	0	0	
Armed Robbery	19	7	9	5	17	3	10	3	11	4	0	0	
Unarmed Robbery	15	8	13	13	18	4	9	10	9	4	0	0	
Other Offences Against the Person	21	26	21	40	52	40	34	25	28	21	1	0	
Kidnapping & Abduction etc.	3	5	3	7	7	7	1	3	0	0	0	0	
Extortion	2	2	1	2	6	1	3	0	1	2	0	0	
Stalking	3	5	2	12	7	15	4	8	2	5	0	0	
Life Endangering Acts	13	14	15	19	32	17	26	14	25	14	1	0	
Offences Against the Person	263	273	264	232	480	331	347	235	301	184	6	12	
				South	ern								
Homicide (Murder)	1	0	1	1	1	1	0	0	2	0	0	0	
Other Homicide	1	0	0	0	1	0	2	1	1	1	0	0	
Attempted Murder	1	0	0	0	0	0	1	1	0	1	0	0	
Conspiracy to Murder	0	0	0	0	0	0	0	0	0	0	0	0	
Manslaughter (excl. by driving)	0	0	0	0	1	0	1	0	0	0	0	0	
Driving Causing Death	0	0	0	0	0	0	0	0	1	0	0	0	
Assault	197	189	220	137	381	265	321	191	239	119	1	0	
Grievous Assault	14	6	19	2	11	5	25	2	17	3	0	0	
Serious Assault	86	93	80	61	128	136	118	96	120	51	1	0	
Serious Assault (Other)	30	20	37	23	74	30	65	20	50	33	0	0	
Common Assault	67	70	84	51	168	94	113	73	52	32	0	0	
Sexual Offences	5	63	8	33	5	48	6	42	5	15	3	3	
Rape and Attempted Rape	3	29	1	14	1	29	2	20	1	11	0	0	
Other Sexual Offences	2	34	7	19	4	19	4	22	4	4	3	3	
Robbery	9	6	13	3	10	8	10	8	8	4	0	0	
Armed Robbery	5	3	5	1	5	2	4	2	4	1	0	0	
Unarmed Robbery		3	8	2						3	0	0	
*	4				5	6	6	6	4				
Other Offences Against the Person	21	42	21	19	33	54	37	36	39	31	0	2	
Kidnapping & Abduction etc.	0	5	1	5	3	9	2	2	1	1	0	0	
Extortion	0	0	0	0	3	0	0	2	3	1	0	1	
Stalking	2	18	3	6	4	28	5	15	9	9	0	0	
Life Endangering Acts	19	19	17	8	23	17	30	17	26	20	0	1	
Offences Against the Person	234	300	263	193	431	376	376	278	294	170	4	5	
Homicide (Murder)		4	-	Queens		-		,	•		•	0	
Other Homicide	1 4	1 1	5 3	7 4	4 9	5 3	6 9	2 5	8 13	1 6	0	0 0	
Attempted Murder	<b>4</b> 3	1	<b>3</b>		<b>9</b> 7	<b>3</b>	6	<b>5</b> 5	1 <b>3</b>		0	0	
Conspiracy to Murder				1						4			
. ,	0	0	0	0	0	0	0	0	1	0	0	0	
Manslaughter (excl. by driving)	0	0	0	0	1	0	1	0	2	0	0	0	
Driving Causing Death	1	0	0	3	1	0	2	0	1	2	0	0	
Assault	1354	1166	1416	936	2259	1530	1698	1096	1470	763	5	5	
Grievous Assault	102	28	98	32	138	48	104	31	62	22	0	0	
Serious Assault	622	625	557	470	866	779	726	518	700	345	4	1	
Serious Assault (Other)	192	111	250	111	423	196	326	143	394	207	0	1	
Common Assault	438	402	511	323	832	507	542	404	314	189	1	3	
Sexual Offences	34	360	33	245	63	305	42	211	27	123	12	19	
Rape and Attempted Rape	14	167	12	111	22	156	10	101	7	50	0	1	
Other Sexual Offences	20	193	21	134	41	149	32	110	20	73	12	18	
Robbery	121	53	86	44	112	57	70	35	75	52	0	0	
Armed Robbery	65	22	37	15	57	27	31	14	35	23	0	0	
Unarmed Robbery	56	31	49	29	55	30	39	21	40	29	0	0	
Other Offences Against the Person	92	152	97	131	180	219	187	166	159	131	3	3	
Kidnapping & Abduction etc.	12	29	15	24	15	33	11	15	3	6	0	0	
Extortion	5	3	3	4	12	2	6	2	8	5	0	1	
Stalking	11	60	8	48	38	101	33	67	31	48	0	0	
Life Endangering Acts	64	60	71	55	115	83	137	82	117	72	3	2	
Line Emadingering Acts	04	00	/ 1	23	110	رن	1)/	02	11/	1 4	)	2	

<sup>\*</sup> Only those offences where the victim's age and sex were identified are included.

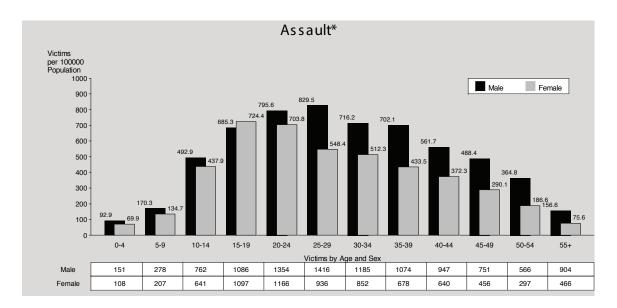


Low rates of victimisation for homicide (murder) offences mean that rates fluctuate across age groups and from year to year. In 2014/15, females aged twenty-five to twenty-nine years were most likely to be victims of homicide (murder). Overall, 62% of victims were male and 23% of all victims were aged twenty-five to twenty-nine years.

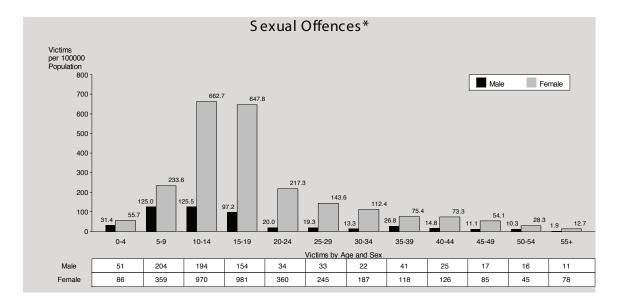


Other homicide offences are also subject to fluctuations across age groups and from year to year as a result of low rates of victimisation. Males aged forty-five to forty-nine were most likely to be victims. Overall, 66% of victims were male. Of all female victims, those aged twenty-five to twenty-nine years were most likely to be victims of other homicide.

 $<sup>\</sup>ensuremath{^{\star}}$  Only those offences where the victim's age and sex were identified are included.

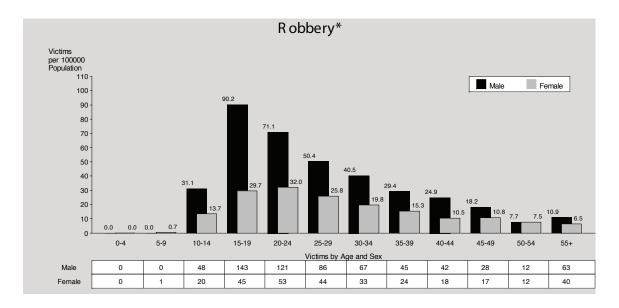


For every age cohort except fifteen to nineteen years, males were more likely to be victims of assault than females (58% of victims were male). Males aged twenty-five to twenty-nine years were most likely to be victims. The rate of females assaulted aged fifteen to nineteen years was higher than any other age group. The likelihood of being a victim of assault decreased with increasing age after nineteen years for females and twenty-nine for males.

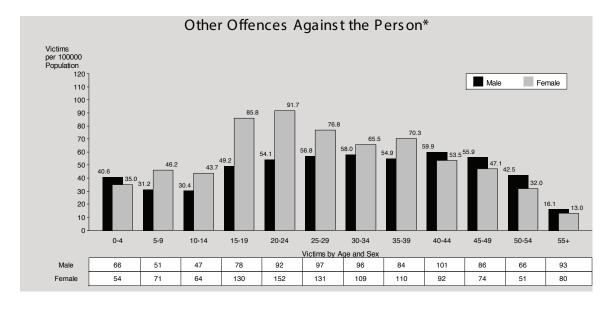


The offence category of sexual offences is unique in that the number of female victims far outweighs the number of male victims (82% of victims were female). At every age, females were significantly more likely to be victims than males with females in the ten to nineteen years age range, the most likely. In fact, at this age females were almost six times more likely to be victims of sexual offences than males.

<sup>\*</sup> Only those offences where the victim's age and sex were identified are included.



As with most other offences against the person, males were significantly more likely to be victims of robbery than females (68% of victims were male). Males aged fifteen to twenty-four years were most likely to be victims. After the age of twenty-four years, for both males and females, the likelihood of being a victim decreased significantly with increasing age until aged forty-five to forty-nine for females and fifty-five and over for males. In these age groups there is a slight increase in robbery rates. Note that robbery is unique in that a large proportion of victims are companies not individuals.



Other offences against the person is an amalgam of a number of different offence types including ill treatment of children, stalking, armed to cause fear, etc. This offence category, like sexual offences, is unique in that females are more likely to be victims than males. Females aged fifteen to twenty-nine years are the most likely victims of this offence type, making up 19% of total victims.

<sup>\*</sup> Only those offences where the victim's age and sex were identified are included.